

ZEVI TABLE LAMP BASE 224679C

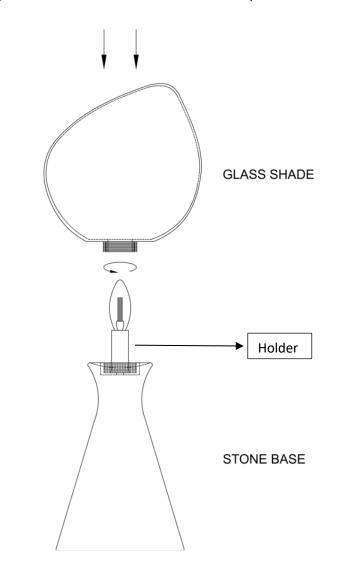
These instructions are provided for your convenience. It is very important that they are read carefully and completely before beginning installation of this item.

Parts List:

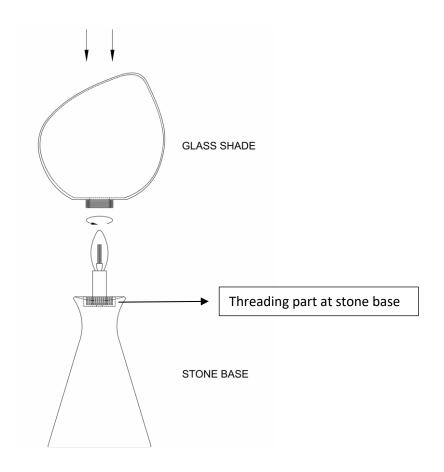
- A) Stone Base x 1pc
- B) Glass Shade x 1pc

To Assembly:

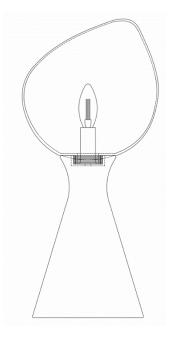
1. Take a LED/Bulb and tighten it clockwise into the holder of the lamp.



2. After fixing LED/Bulb, take glass shade (B) and place onto the threading of stone base (A). After placing Glass Shade (B), sofly rorate it clockwise on to threading (do not over tighten) as glass is a fragile material and can break.



3. Assembly is complete.



T. 800.274.7730 | F. 510.234.7234 | PALECEK.COM