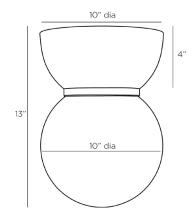
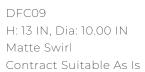
## ARTERIORS


## BRYN FLUSH MOUNT











Matte swirl glass lends a lively effect to our spherical flush mount. Anchored by a tapered mount with an English bronze steel band accent, it resembles an upside-down snow globe. Damp-rated, although limited covered outdoor conditions may affect finish. Finish will vary.

## APPEARANCE

Material Glass, Steel Finish English Bronze

Finish Will Vary true Top Coat/Sealant true

DIMENSIONS

Canopy H: 4 IN, Dia: 10.00 IN

 $\underline{\mathsf{WIRING}}$ 

Rating Damp Suggested Bulb Type G25

Cord 0.5 FT, Black/White, SVT

Socket 1, Type A - E26
Photographed Bulb 3" Frosted Globe Bulb

Maximum Watt 60 Voltage 110-120 V **CERTIFICATIONS** 

Mexico

Certifications Australia, European Union, United Arab Emirates, United States,

Canada

COMPLIANCY

UL/ETL Yes
CB Yes
ROHS true

SHIPPING

Product Weight 13.7 LBS Gross Weight 1 16.9 LBS

Shipping Box 1 H: 18.7 IN, L: 23.4 IN, W: 14.3 IN

ADDITIONAL INFO

Features Sustainable

CONTRACT

Contract Suitable true