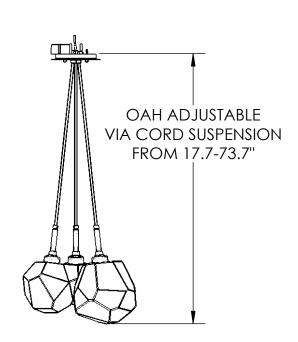
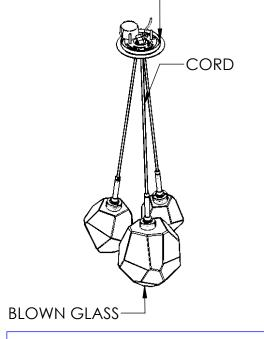
## HAMMERTONSTUDIO"

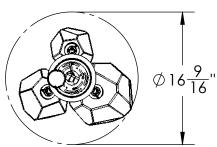
## SPECIFICATION DRAWING

CANOPY

Collection: GEM Product #: CHB0039-0E









\*\*NOTE\*\* DRIVER TO BE INSTALLED IN J-BOX. MINIMUM SIZE OF J-BOX REQUIRED IS 4" L x 4" W x 1.5" H

ALL DIMENSIONS ARE IN INCHES UNLESS OTHERWISE STATED Visit <u>hammertonstudio.com</u> for product options and specifications.

| Mounting Packet: Y   | Weight(lbs.): 10 | Electrical Type: LED C                |        | ССТ                     | CCT: 2700/3000 K |  |
|--|------------------|---------------------------------------|--------|-------------------------|------------------|--|
| UL Location: DRY   |                  | Elec. Qty:3                           | Wattag | attage: 16 Voltage: 120 |                  |  |
| Finish: SEE WEB SITE FOR OPTIONS   |                  | Source Lumens: Ambient: 1025          |        |                         |                  |  |
| Top Diffuser: CLOSED METAL   |                  | Dimmable: Forward/Reverse Phase To 1% |        |                         |                  |  |
| Bottom Diffuser: CLOSED GLASS  |                  | CRI: 93+                              | Powe   | Power Factor: >0.9      |                  |  |
| All first are provided by the provided by the provided by public and by the provided by the pr |                  |                                       |        |                         |                  |  |

All fixtures created by Hammerton are handcrafted by artisans. Dimensions may vary up to 7/8".

© Copyright 2021. All rights in design, detail or invention of this drawing are reserved as the property of Hammerton. Any imitation or adaptation without written consent is strictly prohibited.

Hammerton Inc. 217 Wright Brothers Dr. Salt Lake City, UT 84116 (801)973-8095

