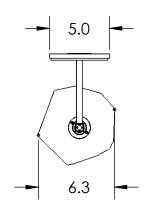
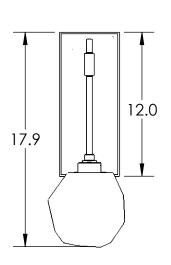
HAMMERTONSTUDIO[®]

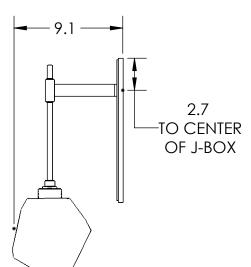
SPECIFICATION DRAWING

Collection: GEM Product #: IDB0039-18









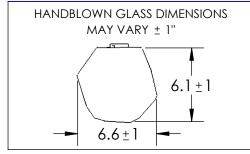
NOTE DRIVER TO BE INSTALLED IN JUNCTION BOX. MINIMUM SIZE J-BOX REQUIRED IS 4" L X 4" W X 1.5" D

All dimensions are shown in inches unless otherwise stated. Visit <u>hammertonstudio.com</u> for product options.

Mounting Packet: N	Weight(lbs.): 6	Electrical Type: LED				CCT: 2700/3000 K	
UL Location: DRY		Elec.	Qty: 1		Watto	age: 5.2	Voltage: 120
Finish: SEE WEBSITE FOR OPTIONS		Source	e Lume	ens:	UP:	N/A	Down:420
Top Diffuser: N/A		Dimmable: Forward/Reverse Phase To 1%					
Bottom Diffuser: CLOSED GLASS		CRI:	93+		Power Factor: >0.9		
All Hammerton fixtures are handcrafted by artisans. Subtle imperfections reflect the mark of the artisan and should be expected in any handcrafted product. Dimensions may vary up to 7/8"							

© Copyright 2022. All rights in design, detail or invention of this drawing are reserved as the property of Hammerton. Any imitation or adaptation without written consent is strictly prohibited.

Hammerton Inc. 217 Wright Brothers Dr. Salt Lake City, UT 84116 (801)973-8095



3/23/2022 (B)

