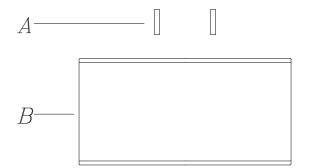
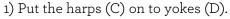
ASSEMBLY INSTRUCTION FOR

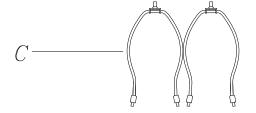
Duet Table Lamp

Model# 4015-22





- 2) Install bulbs.
- 3) Place the shade (B) on harps (C) and tighten with two finials (A).



GENERAL PRODUCT INFORMATION:

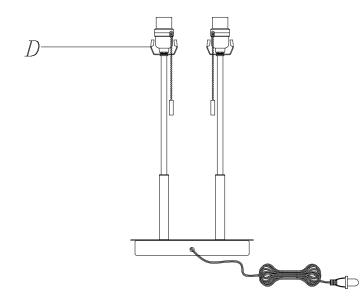
This product is suitable for dry locations only.



IMPORTANT SAFETY INSTRUCTIONS:

This portable lamp has a polarized plug as a feature to reduce the risk of electric shock (one blade is larger than the other). This plug will fit in a polarized outlet only one way. If the plug does not fit fully in the outlet, reverse the plug. If it still does not fit, contact a qualified electrician.Do not use with an extension cord unless the plug can be fully inserted. DO NOT ALTER THE PLUG.

BULB TYPE: Use only with two type A Max 60W appliance bulb



PARTS DIAGRAM

(2) * harp (C) (2) * finial (A)

Assembly Instructions (English)



21 Penn Plaza Suite 909 New York,NY 10001 Tel: (212) 736 4440 Fax: (212) 736 4806 www.adessohome.com